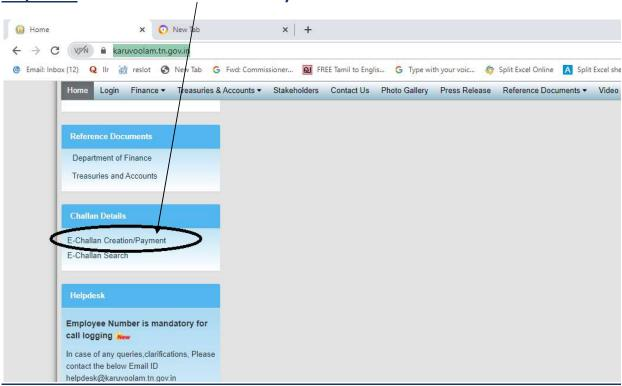
Procedure for paying online fees through Karuvoolam website by Service Centre

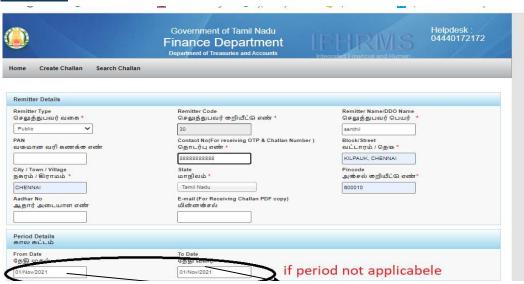
Step:1

website: https://www.karuvoolam.tn.gov.in/

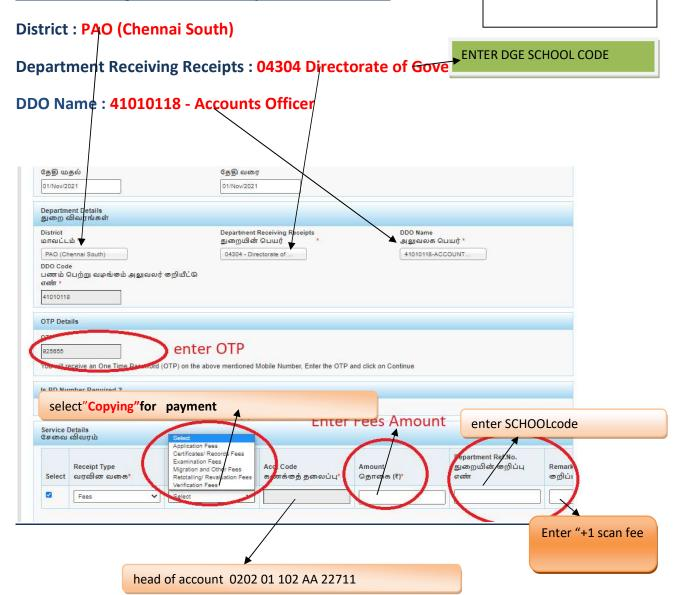
Step:2 - Click E- Challan Creation Payment



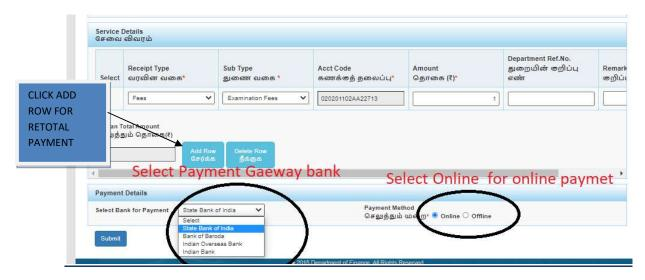
<u>Step:3 - Enter the details in appropriate box - (OTP will sent entered mobile</u> number)



Select following details in the Departmental Details

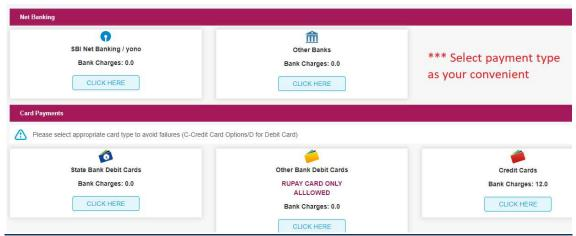


Select add row to pay Retotal amount

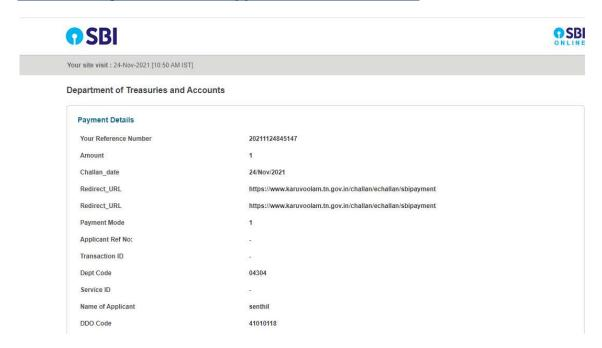


The Screen will be appear

Select payment type as your convenient



The following Screen will be appeared for confirmation





After Completion of successful Payment following screen will be appeared




Paid E-Challan will be downloaded


Government of Tamil Nadu

E-Challan

Payable at - PAO (CHENNAI SOUTH)

Remitter Copy





Amount (in words) Two Rupees only.

Challan Amount (Rs.) 2

Bank ref no.

CPABLZTHK7

Bank Name

Note: Submit Challan to District Assistant Director of Government Examination office along with supporting documents.