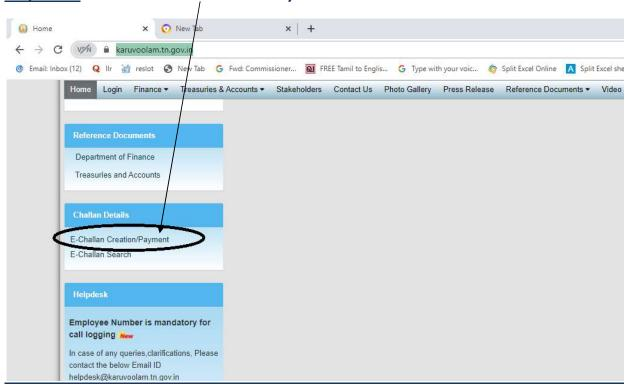
# Procedure for paying online fees through Karuvoolam website by Service Centre

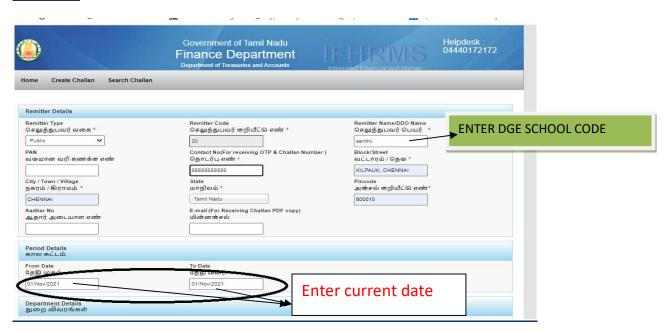
#### Step:1

website: https://www.karuvoolam.tn.gov.in/

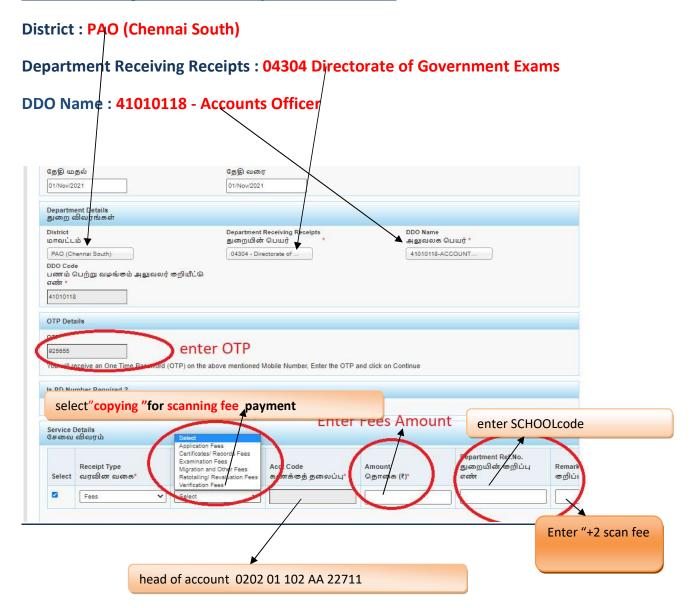
Step:2 - Click E- Challan Creation Payment



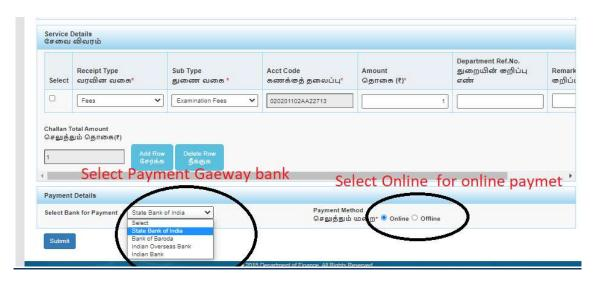
<u>Step:3 - Enter the details in appropriate box - (OTP will sent entered mobile number )</u>



### Select following details in the Departmental Details

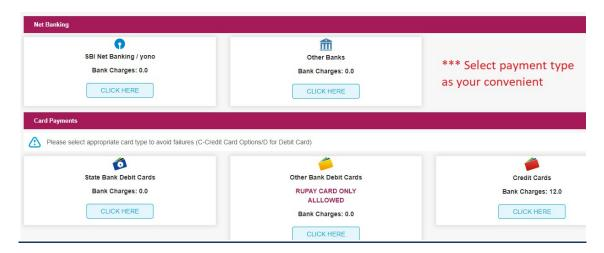


### **SELECT BELOW OPTION FOR PAYMENT**

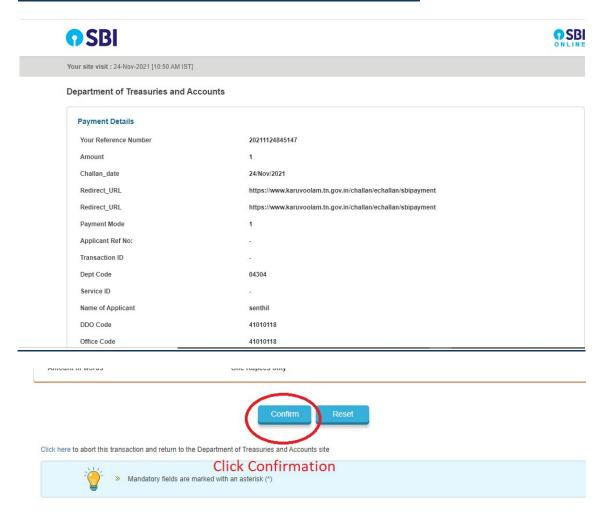


## The Screen will be appear

## Select payment type as your convenient



## The following Screen will be appeared for confirmation



## After Completion of successful Payment following screen will be appeared



#### Paid E-Challan will be downloaded

OFFICER,

CHENNAL

## Government of Tamil Nadu

E-Challan

Payable at - PAO (CHENNAI SOUTH)

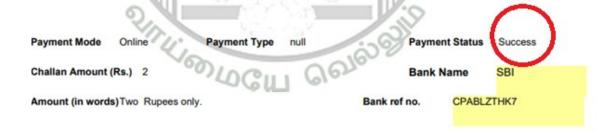
Remitter Copy



Challan Number	20220308010803	Challan Date	08-Mar-2022	Payment Date	08-Mar-2022
Remitter Type	Public	Remitter Code	30	Remitter Name	sc01254
Mobile No.	8838154196	Aadhaar No.	(6)	Remitter Address	No.49/24, B Block, 5th Street, Ezhil
Department	04304-Directorate of Government Examination	District	PAO (Chennai South)	DDO Code	41010118
DDO / Office Name ACCOUNTS		Department	Dr.Ol	Office Name	

Receipt Type	Sub Type	Acct Code	Amount	Reference No.	Remark
Fees	E)	0,2020440264227	1 .L	sc1012	
Fees	nd	0 (227		sc1012	

Transaction ID



Note: Submit Challan to District Assistant Director of Government Examination office along with supporting documents.