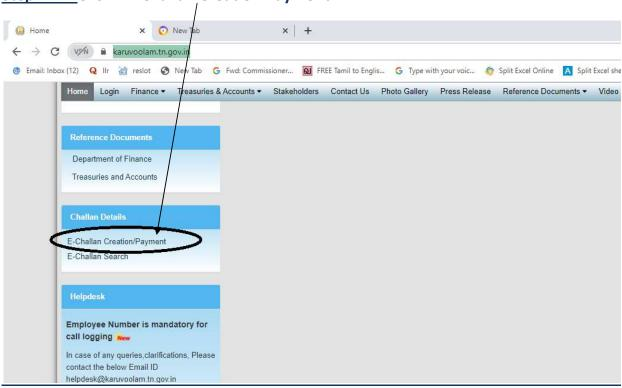
# Procedure for paying online fees through Karuvoolam website by Service Centre

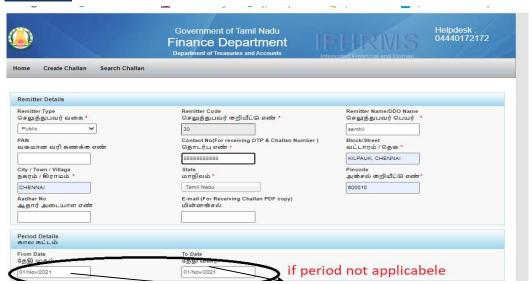
#### Step:1

website: https://www.karuvoolam.tn.gov.in/

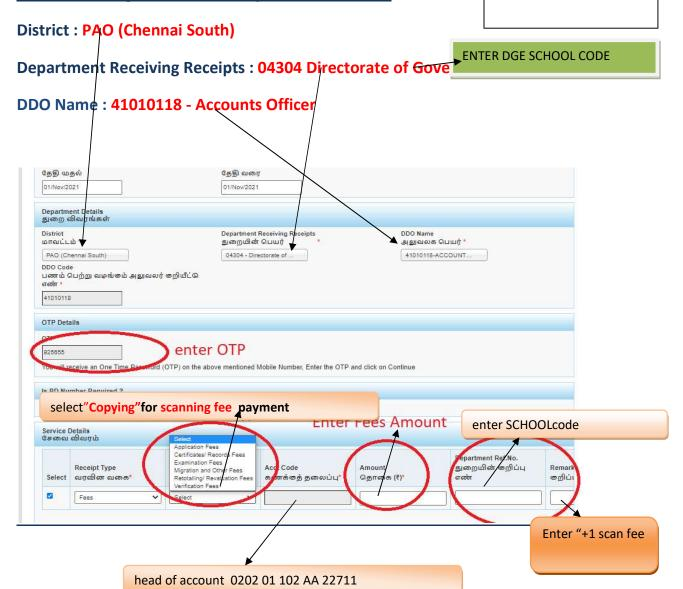
Step:2 - Click E- Challan Creation Payment



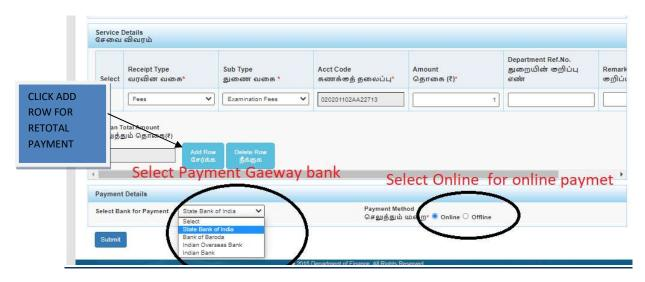
<u>Step:3 - Enter the details in appropriate box - (OTP will sent entered mobile</u> number )



# **Select following details in the Departmental Details**

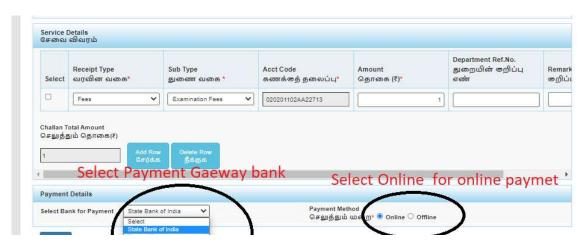


#### Select add row to pay Retotal amount



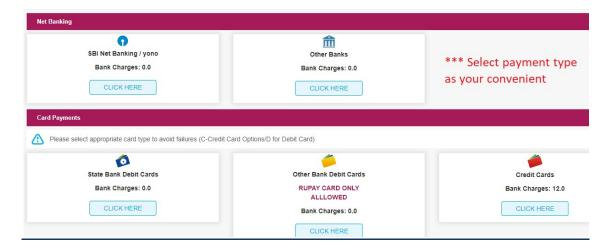


#### **SELECT BELOW OPTION FOR PAYMENT**

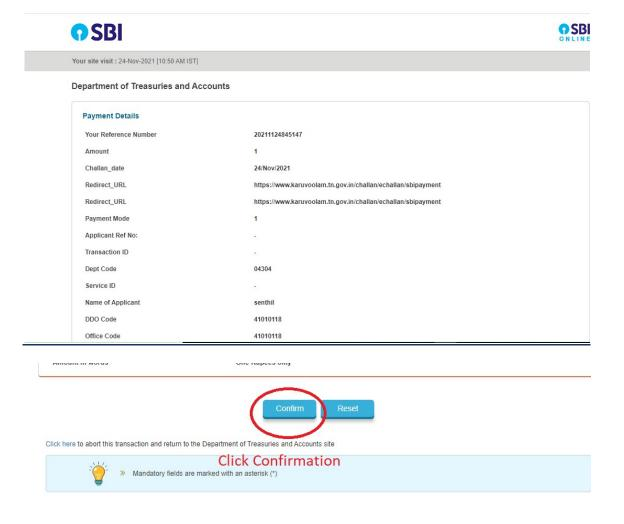


### The Screen will be appear

# Select payment type as your convenient



# The following Screen will be appeared for confirmation



# After Completion of successful Payment following screen will be appeared



#### Paid E-Challan will be downloaded

Fees


Fees

#### Government of Tamil Nadu

#### E-Challan

Payable at - PAO (CHENNAI SOUTH)

#### Remitter Copy



		O
syment Mode Online	Payment Type null	Payment Status Success
nallan Amount (Rs.) 2	00/100 00/0	Bank Name SBI

1

sc1012

sc1012

Amount (in words) Two Rupees only. Bank ref no. CPABLZTHK7

Note: Submit Challan to District Assistant Director of Government **Examination office along with supporting documents.**