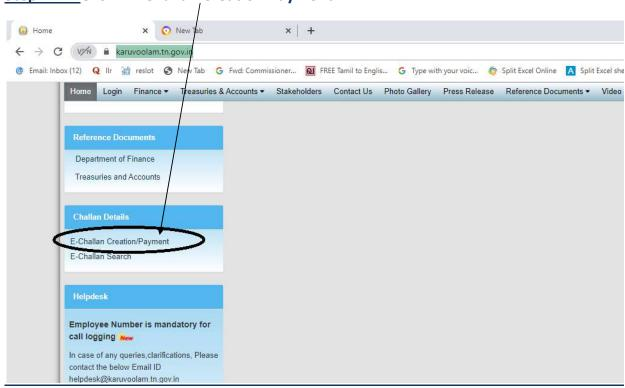
Procedure for paying online fees through Karuvoolam website by Service <u>Centre</u>

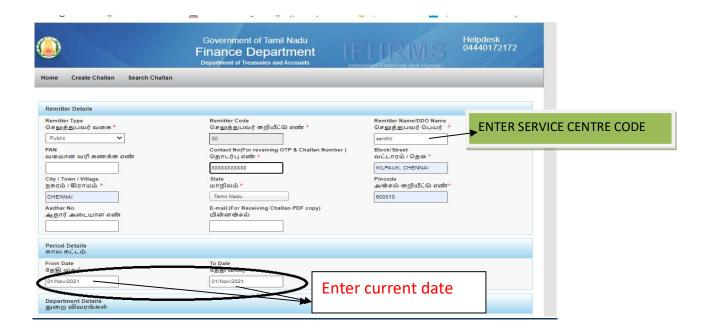
Step:1

website: https://www.karuvoolam.tn.gov.in/

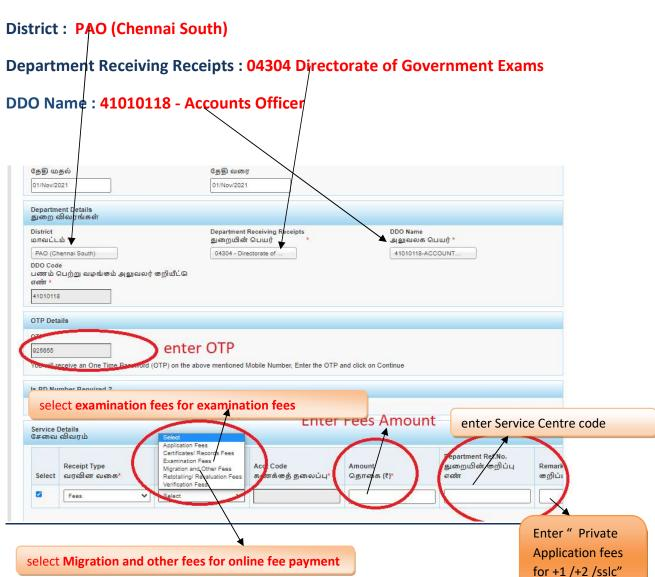
Step:2 - Click E- Challan Creation Payment

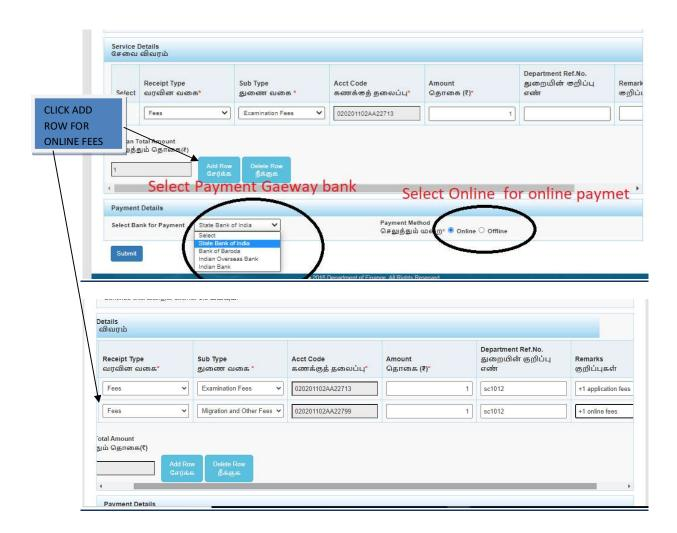


<u>Step:3 - Enter the details in appropriate box - (OTP will sent entered mobile number)</u>



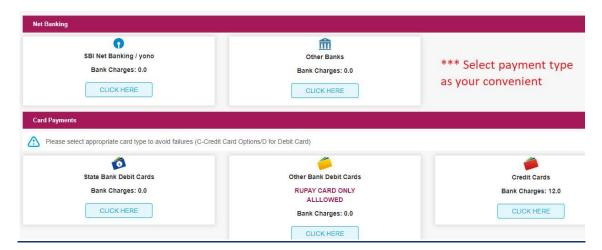
Select following details in the Departmental Details



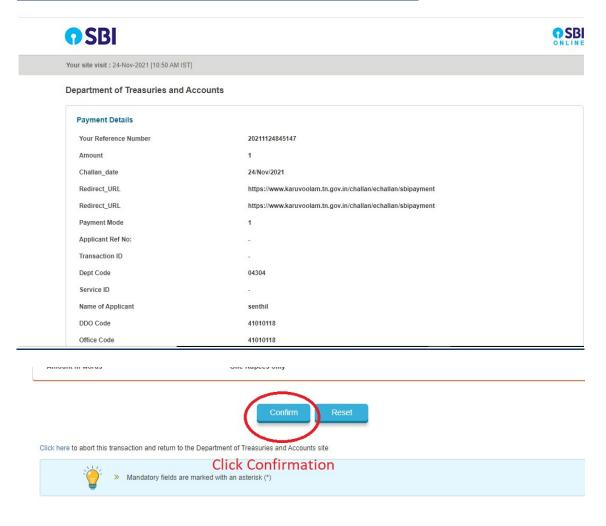


The Screen will be appear

Select payment type as your convenient



The following Screen will be appeared for confirmation



After Completion of successful Payment following screen will be appeared



Paid E-Challan will be downloaded

CHENNAI

Government of Tamil Nadu

E-Challan

Payable at - PAO (CHENNAI SOUTH)

Remitter Copy

08-Mar-2022 20220308010803 Challan Date 08-Mar-2022 Challan Number **Payment Date**

Remitter Type Public **Remitter Code** Remitter Name sc01254 30

Mobile No. 8838154196 Remitter Address No.49/24, B Block, 5th Aadhaar No.

Street, Ezhil

Department 04304-Directorate District PAO (Chennai **DDO Code** 41010118 South)

of Government

Examination

Department Office Name

DDO / Office Name ACCOUNTS OFFICER, Transaction ID

Receipt Type	Sub Type	Acct Code	Amount	Reference No.	Remark
Fees	Examination Fees	020201102AA227 13	1 L	sc1012	+1 application fees
Fees	Migration and Other Fees	020201102AA227 99		sc1012	+1 online fees

Payment Mode Payment Type Payment Status Success

Challan Amount (Rs.) 2 SBI **Bank Name**

Amount (in words) Two Rupees only. Bank ref no. CPABLZTHK7

note: submit challan to District Assistant Director of Government **Examination office along with application consolidated report**

