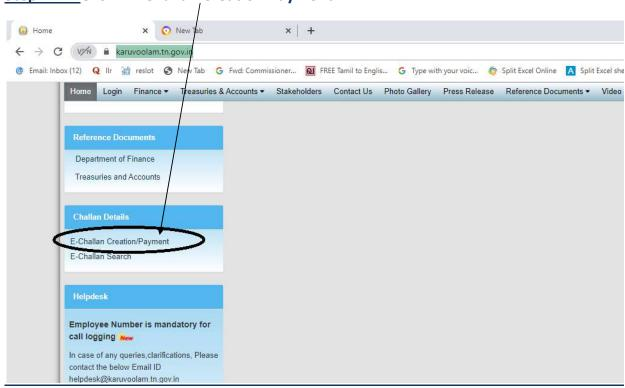
Procedure for paying online fees through Karuvoolam website by Service <u>Centre</u>

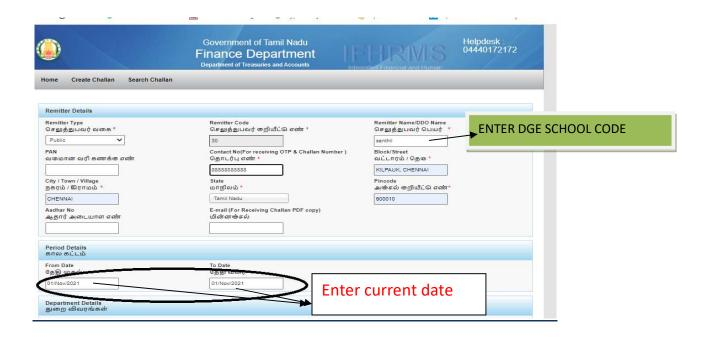
Step:1

website: https://www.karuvoolam.tn.gov.in/

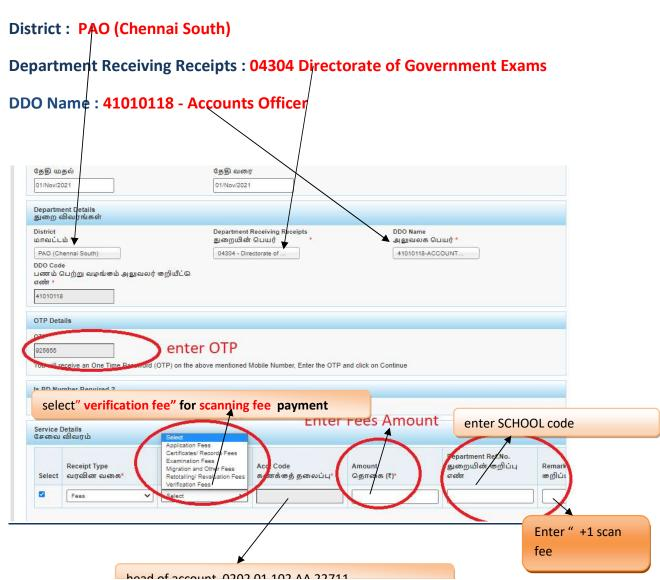
Step:2 - Click E- Challan Creation Payment



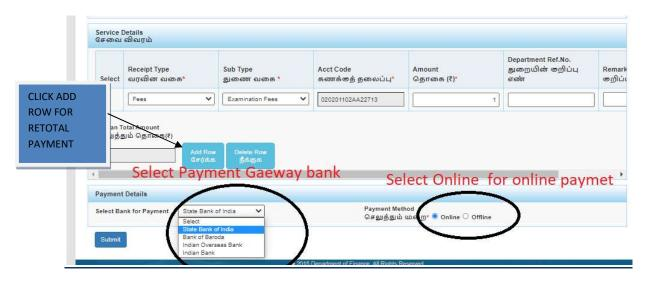
<u>Step:3 - Enter the details in appropriate box - (OTP will sent entered mobile number)</u>



Select following details in the Departmental Details



Select add row to pay Retotal amount



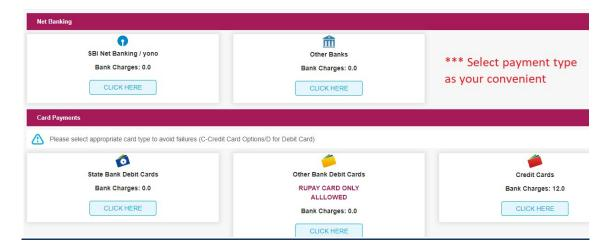


SELECT BELOW OPTION FOR PAYMENT

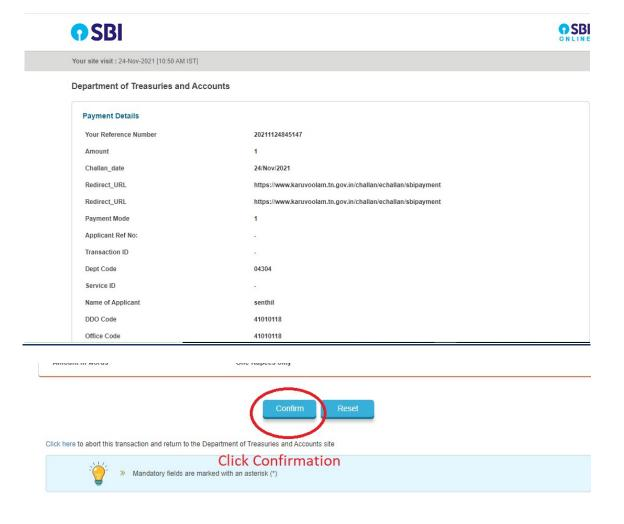


The Screen will be appear

Select payment type as your convenient



The following Screen will be appeared for confirmation



After Completion of successful Payment following screen will be appeared



Paid E-Challan will be downloaded

Government of Tamil Nadu

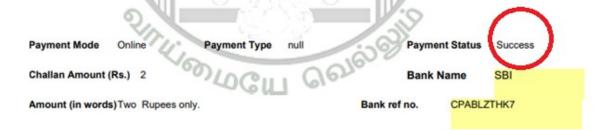
E-Challan

Payable at - PAO (CHENNAI SOUTH)

Remitter Copy



		Ren	nitter Copy		
Challan Number	20220308010803	Challan Date	08-Mar-2022	Payment Date	08-Mar-2022
Remitter Type	Public	Remitter Code	30	Remitter Name	sc01254
Mobile No.	8838154196	Aadhaar No.	(6)	Remitter Address	No.49/24, B Block, 5th Street, Ezhil
Department	04304-Directorate of Government Examination	District	PAO (Chennai South)	DDO Code	41010118
DDO / Office Nam	OFFICER,	Department Transaction ID	IDLA	Office Name	
	CHENNAI	M400 00	1077	3	
Receipt Type		Acct Code	Amount	Reference No.	Remark
Receipt Type Fees	Sub Type	Acct Code	Amount 1	Reference No.	Remark



note: submit challan to District Assistant Director of Government Examination office along with supporting documents.